



FAMILY MOMENTS

Whether it's their first fish or the one that got away, there are endless family moments just waiting to be lived in a Stacer. Live, laugh and play.

CHOOSE YOUR

ADRENALIN SEEKING

If it's boats that get your blood pumping and your heart thumping, then why wait? Whether its offshore fishing, wakeboarding or water skiing, start your next thrill-seeking adventure with a Stacer!

TIME OUT

Don't get stuck on auto pilot, take a time out from the 'everyday' and make your weekends special. Recharge your batteries with no computers, emails, video games... just quality time with you, friends and family.





ROMANTIC ESCAPES

Always dream of escaping to your own private beach for a romantic break? Make dreams next weekends holiday plans with your Stacer and explore your local waterways for that ideal secluded spot.

PIONEERING

Look to the open ocean and long for adventure? Longing to explore and discover new untouched waterways? Embrace your inner explorer, Stacer will get you there.



STACER.COM.AU«

no matter what your dreams may be, Stacer has you covered!









A LIFETIME OF BOATING

At Stacer we are dedicated to providing quality products that deliver superior value and performance. We have over 40 years experience in boating and are a renowned leader in the aluminium boat industry.





NOT JUST A BOAT!

When you buy a Stacer, you get so much more than just a boat! As a Stacer customer, you're backed by our 3 year factory warranty for peace of mind. Stacer also has a network of over 60 qualified marine retailers nationwide, so you can feel confident knowing there is always a dealership nearby to assist with any service or warranty enquiries.



As a Stacer owner you can enjoy all the benefits of a stylish, dependable Australian made and owned product that represents all that is youthful and fun.




KEEPING BOATING FUN!

At Stacer, we want to eliminate the hassle and make buying your boat FUN! Stacer's Ready2Go packages keep it simple, so you can get out on the water faster! Simply choose your favourite boat and then it is paired with the relevant Stacer Trailer and Evinrude outboard. Your

package is then assembled, fitted and pre-rigged at the Stacer factory and covered by our 3 Year factory warranty, ready for your first outing!







EASY-FOLD REAR LOUNGE

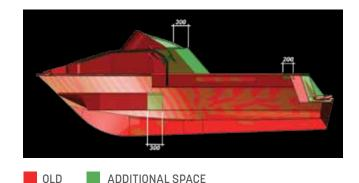
Taking time out is even easier with our new 'Easy Fold' rear lounge. In one fluid motion the lounge folds down from being flush with the transom... so a comfy seat is never far away, and never underfoot!



STACER TRAILERS

Cradle your pride and joy with a purpose built steel galvanised or aluminium Stacer trailer.

Each model has been perfectly matched with a Stacer trailer to make towing, launching and retrieving a breeze. Our trailers have been rigorously tested to withstand even the toughest journey, for more information refer to page 57.



BIG BUNKS

Our new range of Stacer cabins are perfect for families and fishos alike; now with larger 6 foot bunks on 589 & 639 models, even more cockpit space and a larger more protected cabin design.

LOW PROFILE SPORTS DECK

Our new Low Profile Sports Deck combines a raised top deck with a low profile windscreen for an improved driving position and a modern, sportier look. The new LPSD is featured on Baymaster (excl 449), Easy Rider and Sportster models.

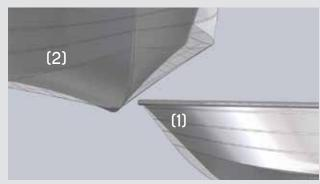






Sharper Entry, Smoother Ride

The EVO Advance Hull takes Stacer's design principals to a whole new level. Featuring the combination of a sharper bow design (1) and a deeper V (2) the EVO Advance Hull delivers a smoother ride and impressive overall performance.

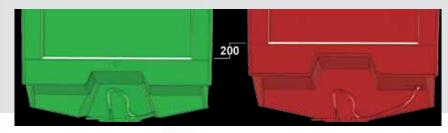




SOFT RIDE STABILITY SPRAY DEFLECTOR

Increased Space

The new transom of the EVO Advance Hull was designed to increase cockpit space and also make boarding easy by enclosing engine cables inside the transom keeping the boarding platform obstruction free.



The EVO Advance Hull delivers on average 200mm more internal space.

Gunnel Bump Rubber

Stacer's larger models are built tough with a Gunnel Bump Rubber to keep your paint in top condition. This rubber insert runs along the gunnels protecting your boat when pulling up at a jetty or coming alongside other vessels.



Level Flotation

Level Flotation is standard across the majority of the Stacer range, making our boats some of the safest on the water. Level Flotation enables Stacer boats to remain level and upright when swamped in calm water with passengers and cargo on board. For advice on whether your Stacer features Level or Basic flotation, contact your local dealer.

POWER FOR ANY NEED

PERFECT ENGINE CHOICE

Powering with an Evinrude E-TEC engine will give you even more time on the water.

You will benefit from Evinrude outboard engines low maintenance requirements - no dealer scheduled maintenance for 3 years or 300 hours - and superior fuel efficiency. And with class leading power and torque combined with greater control and handling, Evinrude offers enhanced outboard performance.

Old Tech or E-TEC. The choice is yours.



Easy to own & operate • No scheduled dealer servicing for the first 3

- years or 300 hours.
- No break-in period of oil changes.



Clean & quiet

- · Cleanest engine on the water.
- Quietest engine on the water.



Durability, quality & reliability

- Fewer parts. Fewer problems.
- S.A.F.E. system; which automatically switches your engine to protect mode in the unlikely event of loss of oil or overheating.



Power & performance

- Best in class acceleration.
- · Best in class fuel-efficiency.

















DOWER FOR ANY - BUDGET

MORE AFFORDABLE

When you buy a Stacer-Vortex Ready2Go Boat, Motor, Trailer Package you're buying a product backed and owned by Australia's largest Aluminium boat manufacturer.

With a Stacer-Vortex Package getting into boating has never been easier on the wallet. We're proud to say that Vortex engines are on average approximately 25% more affordable than a comparable outboard, so you can get into the boating package you've always wanted. Look no further than a Vortex outboard, backed by a 3 year warranty for peace of mind.

www.vortexmarine.com.au for more information.

The Vortex range currently encompasses over 20 models with more still to come, starting with 2.5hp and ranging up to 40hp. Power your Stacer boating package with either a gutsy Vortex 2 stroke or fuel efficient 4 stroke engine in a tiller-steer or forward control configuration. The Vortex range also includes engines in a choice of manual or electric start.

For more information, specifications and images of the Vortex range visit www.vortexmarine.com.au

Vortex Warranty



Buying a boat is a big decision and can also be a big investment. With a Vortex outboard engine you receive value for money as well as peace of mind.

All Vortex engines are covered by a 3 year warranty backed by Telwater Australia's largest aluminium boat manufacturer. Telwater has over 20 years' experience in manufacturing and distributing Marine products. Now that's peace of mind!

≯MORE FOR YOU

WWW.STACER.COM.AU

Stacer Build my boat

Design your dream boat with the new Stacer 'Build My Boat' function.
Customise your chosen model with our range of options, colours, stripes and wraps and then submit your request for a quote with your local dealer. Be the envy of every fisherman on the water with your one of a kind custom Stacer.


Find and compare your Stacer

Feeling a bit unsure about which model will suit your needs? Use our 'Find Your Stacer' tool to narrow down your search. Fill in the number of people you would like the boat to accommodate and also the size of your ideal boat. Once you have narrowed down the search, you can compare the specs of the boats on your list.

Stacer out and about

Out and about and need some Stacer information? Not to worry, the new Stacer mobile site has everything at your fingertips. Scan this QR code to visit our website and look out for





SPECIFICATIONS

Length on Traile

ransom Shaft Length

Weight (boat only)

Main Motor Weight

READY 2 GO

lumber of People (Level)

Max HP

SPECIFICATIONS

ength Maximus

Length on Traile

ransom Shaft Lenot

Weight (boat only)

Main Motor Weight

nber of People (Level)

Mn. HP

Max. HP

EX.5



RE REVIEWS

1,244 6,856

2.00%

4.00mm 3.00mm

US

116hg

There's more information than ever before on www.stacer.com.au with news, reviews and images galleries of each model at your fingertips.

ack . Warranty . Owners Manual Built by Mixr Website Design

08



Mark-5



NEW! Hybrid Dual Imaging™

Elite-5 HDI

LOWRANCE

Lowrance Mark-5 and Elite-5 HDI:

Available in a 5" combo or sounder only with both down scan and traditional sonar available.

STANDARD FIT

LOWRANCE

Elite-7HDI

Lowrance Elite-7 HDI:

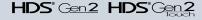
NEW! Hybrid Dual Imaging™ Available in a 7" widescreen combo, sounder or chartplotter.

UPGRADE



Elite-7 HDI

LOWRANCE




Lowrance HDS Gen2 & Gen2 Touch

NEW! HDS-Gen2 and Gen2 Touch available in sizes between 5" and 12".



CHOOSE YOUR ELECTRONICS



-OPEN BOATS

Smaller Stacer
open boats load easily
atop 4WDs, utes,
camper trailers and
caravans without
weighing them down
and there's a boat in our
range to suit any budget.

Stacer's open boats feature wide beams and high sides making them roomy and safe to operate. Our open boats are easy to drive, economical and handle well in a variety of conditions whatever your boating experience. Being aluminium they simple require a spray down with fresh water after use...

Until next weekend of course!











309 Stinga
This is the little boat that packs a punch! With tough slab sides and 2mm bottomsheets it's ready for action with a 15hp outboard... it's the perfect first boat.

319 Seasprite
Good things come in small packages and the 319 Seasprite is no exception. This light and manoeuvrable model can be carried just about anywhere.







359 Seasprite

The small and mighty 359 Seasprite is lightweight and perfect for making short trips through estuaries and rivers.

369 Seasprit

Fitted with a glove box as standard, the 369 Seasprite is a small model with big value.







F //399 SEASPRITE

379 Seasprite

The 379 Seasprite has added length and beam giving more room for your boating gear. An upgrade from a smaller 'dinghy' with room to move and a faster planning speed, this little beauty is the boat for you.

399 Seasprite

The 399 Seasprite is a tough skinned open boat great for taking out in a range of waters. There is no missing the perfect catch in this stable ride.

	309 Med	36 respir	selvedy.
MEASUREMENTS		-66.	- GV
LENGTH MAXIMUM: LENGTH OF HULL:	3.21M 3.21M	3.19M 3.19M	3.55M 3.55M
BEAM:	1.41M	1.39M	1.45M
DEPTH:	0.82M	0.78M	0.79M
LENGTH ON TRAILER:	5.00M	4.63M	4.63M
HEIGHT ON TRAILER:	1.40M	1.50M	1.55M
BOTTOMSIDES:	2.00MM	1.35MM	1.60MM
TOPSIDES: TRANSOM MATERIAL:	1.60MM 2.00MM	1.35MM 1.60MM	1.60MM 1.60MM
TRANSOM SHAFT LENGTH:	S/S	S/S	S/S
WEIGHT (BOAT ONLY):	70KG	58KG	76KG
MIN. HP:	6HP	5HP	8HP
MAX. HP:	15HP	8HP	15HP
MAIN MOTOR WEIGHT:	58KG	42KG	58KG
NUMBER OF PEOPLE (BASIC): NUMBER OF PEOPLE (LEVEL):	3	4 N/A	4
PACKAGE TRAILER:	N/A TQLITE10	TQLITE10	N/A TOLITE10
	IQLITEIO	IQLITLIO	IQEITEIO
STANDARD			
ANCHOR GUSSET			
HANDLES: BOW (1) HANDLES: TRANSOM (2)			
ROWLOCK BLOCKS (SET)			
SEAT: BENCH SEAT FLOTATION			
SEAT: FRONT & REAR BENCH SEAT			
SOLID CORNERS			
OPTIONS			
BIMINI & ENVELOPE			
HULL STRIPE			
PAINT: TWO TONE			
PAINTED HULL			
RAILS: AFT SHORT SIDE			
RAILS: LOW BOWRAILS ROD HOLDERS (2)	+	+	+
TRANSDUCER BRACKET	1	4	1
VINYL WRAP			
	36 Legalt	36 kspallt	39 Lepalt
MEASUREMENTS	87	2,	5°
LENGTH MAXIMUM:	3.75M	3.85M	3.95M
LENGTH MAXIMUM: LENGTH OF HULL:	3.75M 3.75M	3.85M 3.85M	3.95M 3.95M
LENGTH MAXIMUM: LENGTH OF HULL: BEAM:	3.75M 3.75M 1.62M	3.85M 3.85M 1.75M	3.95M 3.95M 1.75M
LENGTH MAXIMUM: LENGTH OF HULL: BEAM: DEPTH:	3.75M 3.75M 1.62M 0.81M	3.85M 3.85M 1.75M 0.91M	3.95M 3.95M 1.75M 0.95M
LENGTH MAXIMUM: LENGTH OF HULL: BEAM: DEPTH: LENGTH ON TRAILER:	3.75M 3.75M 1.62M 0.81M 5.20M	3.85M 3.85M 1.75M 0.91M 5.20M	3.95M 3.95M 1.75M 0.95M 5.20M
LENGTH MAXIMUM: LENGTH OF HULL: BEAM: DEPTH:	3.75M 3.75M 1.62M 0.81M	3.85M 3.85M 1.75M 0.91M	3.95M 3.95M 1.75M 0.95M
LENGTH MAXIMUM: LENGTH OF HULL: BEAM: DEPTH: LENGTH ON TRAILER: HEIGHT ON TRAILER: BOTTOMSIDES: TOPSIDES:	3.75M 3.75M 1.62M 0.81M 5.20M 1.60M 1.60MM	3.85M 3.85M 1.75M 0.91M 5.20M 1.60M 1.60MM	3.95M 3.95M 1.75M 0.95M 5.20M 1.60M 1.60MM
LENGTH MAXIMUM: LENGTH OF HULL: BEAM: DEDTH: LENGTH ON TRAILER: HEIGHT ON TRAILER: BOTTOMSIDES: TOPSIDES: TRANSOM MATERIAL:	3.75M 3.75M 1.62M 0.81M 5.20M 1.60M 1.60MM 1.60MM	3.85M 3.85M 1.75M 0.91M 5.20M 1.60M 1.60MM 1.60MM	3.95M 3.95M 1.75M 0.95M 5.20M 1.60M 1.60MM 1.60MM
LENGTH MAXIMUM: LENGTH OF HULL: BEAM: DEPTH: LENGTH ON TRAILER: HEIGHT ON TRAILER: BOTTOMSIDES: TOPSIDES: TRANSOM MATERIAL: TRANSOM SHAFT LENGTH:	3.75M 3.75M 1.62M 0.81M 5.20M 1.60M 1.60MM 1.60MM 1.60MM S/S	3.85M 3.85M 1.75M 0.91M 5.20M 1.60M 1.60MM 1.60MM 1.60MM S/S OR L/S	3.95M 3.95M 1.75M 0.95M 5.20M 1.60M 1.60MM 1.60MM 1.60MM S/S OR L/S
LENGTH MAXIMUM: LENGTH OF HULL: BEAM: DEDTH: LENGTH ON TRAILER: HEIGHT ON TRAILER: BOTTOMSIDES: TRANSOM MATERIAL: TRANSOM SHAFT LENGTH: WEIGHT (BOAT ONLY):	3.75M 3.75M 1.62M 0.81M 5.20M 1.60M 1.60MM 1.60MM 1.60MM S/S 80KG	3.85M 3.85M 1.75M 0.91M 5.20M 1.60M 1.60MM 1.60MM S/S OR L/S 98KG	3.95M 3.95M 1.75M 0.95M 5.20M 1.60M 1.60MM 1.60MM 1.60MM 5/S OR L/S 109KG
LENGTH MAXIMUM: LENGTH OF HULL: BEAM: DEDTH: LENGTH ON TRAILER: HEIGHT ON TRAILER: BOTTOMSIDES: TOPSIDES: TRANSOM MATERIAL: TRANSOM SHAFT LENGTH: WEIGHT (BOAT ONLY): MIN. HP;	3.75M 3.75M 1.62M 0.81M 5.20M 1.60M 1.60MM 1.60MM 1.60MM 8/S 80KG 15HP	3.85M 3.85M 1.75M 0.91M 5.20M 1.60M 1.60MM 1.60MM 1.60MM 9/S OR L/S 98KG 15HP	3.95M 3.95M 1.75M 0.95M 5.20M 1.60M 1.60MM 1.60MM 1.60MM S/S OR L/S 109KG 15HP
LENGTH MAXIMUM: LENGTH OF HULL: BEAM: DEDTH: LENGTH ON TRAILER: HEIGHT ON TRAILER: BOTTOMSIDES: TRANSOM MATERIAL: TRANSOM SHAFT LENGTH: WEIGHT (BOAT ONLY):	3.75M 3.75M 1.62M 0.81M 5.20M 1.60M 1.60MM 1.60MM 1.60MM S/S 80KG	3.85M 3.85M 1.75M 0.91M 5.20M 1.60M 1.60MM 1.60MM S/S OR L/S 98KG	3.95M 3.95M 1.75M 0.95M 5.20M 1.60M 1.60MM 1.60MM 1.60MM 5/S OR L/S 109KG
LENGTH MAXIMUM: LENGTH OF HULL: BEAM: DEPTH: LENGTH ON TRAILER: HEIGHT ON TRAILER: BOTTOMSIDES: TOPSIDES: TRANSOM MATERIAL: TRANSOM SHAFT LENGTH: WEIGHT (BOAT ONLY): MIN. HP: MAX. HP: MAIN MOTOR WEIGHT: NUMBER OF PEOPLE (BASIC):	3.75M 3.75M 1.62M 0.81M 5.20M 1.60MM 1.60MM 1.60MM 1.60MM 1.60MM 5/S 80KG 15HP 15HP 58KG 4	3.85M 3.85M 3.85M 0.91M 5.20M 1.60M 1.60MM 1.60MM 1.60MM 5/S OR L/S 98KG 15HP 25HP 87KG	3.95M 3.95M 1.75M 0.95M 5.20M 1.60M 1.60MM 1.60MM 5/S OR L/S 109KG 15HP 30HP 120KG 5
LENGTH MAXIMUM: LENGTH OF HULL: BEAM: DEPTH: LENGTH ON TRAILER: HEIGHT ON TRAILER: BOTTOMSIDES: TOPSIDES: TRANSOM MATERIAL: TRANSOM SHAFT LENGTH: WEIGHT (BOAT ONLY): MIN. HP: MAX. HP: MAXI MOTOR WEIGHT: NUMBER OF PEOPLE (BASIC): NUMBER OF PEOPLE (LEVEL):	3.75M 3.75M 1.62M 0.81M 5.20M 1.60M 1.60MM 1.60MM 1.60MM S/S 80KG 15HP 15HP 58KG 4 N/A	3.85M 3.85M 1.75M 0.91M 5.20M 1.60M 1.60MM 1.60MM 1.60MM S/S OR L/S 98KG 15HP 25HP 87KG 4 N/A	3.95M 3.95M 1.75M 0.95M 5.20M 1.60M 1.60MM 1.60MM 1.60MM 1.60MM 9.75 OR L/S 109KG 15HP 120KG 5 5 N/A
LENGTH MAXIMUM: LENGTH OF HULL: BEAM: DEPTH: LENGTH ON TRAILER: HEIGHT ON TRAILER: BOTTOMSIDES: TOPSIDES: TRANSOM MATERIAL: TRANSOM SHAFT LENGTH: WEIGHT (BOAT ONLY): MIN. HP: MAX. HP: MAIN MOTOR WEIGHT: NUMBER OF PEOPLE (BASIC):	3.75M 3.75M 1.62M 0.81M 5.20M 1.60MM 1.60MM 1.60MM 1.60MM 1.60MM 5/S 80KG 15HP 15HP 58KG 4	3.85M 3.85M 3.85M 0.91M 5.20M 1.60M 1.60MM 1.60MM 1.60MM 5/S OR L/S 98KG 15HP 25HP 87KG	3.95M 3.95M 1.75M 0.95M 5.20M 1.60M 1.60MM 1.60MM 5/S OR L/S 109KG 15HP 30HP 120KG 5
LENGTH MAXIMUM: LENGTH OF HULL: BEAM: DEPTH: LENGTH ON TRAILER: HEIGHT ON TRAILER: BOTTOMSIDES: TOPSIDES: TRANSOM MATERIAL: TRANSOM SHAFT LENGTH: WEIGHT (BOAT ONLY): MIN. HP: MAX. HP: MAXI MOTOR WEIGHT: NUMBER OF PEOPLE (BASIC): NUMBER OF PEOPLE (LEVEL):	3.75M 3.75M 1.62M 0.81M 5.20M 1.60M 1.60MM 1.60MM 1.60MM S/S 80KG 15HP 15HP 58KG 4 N/A	3.85M 3.85M 1.75M 0.91M 5.20M 1.60M 1.60MM 1.60MM 1.60MM S/S OR L/S 98KG 15HP 25HP 87KG 4 N/A	3.95M 3.95M 1.75M 0.95M 5.20M 1.60M 1.60MM 1.60MM 1.60MM 1.60MM 9.75 OR L/S 109KG 15HP 120KG 5 5 N/A
LENGTH MAXIMUM: LENGTH OF HULL: BEAM: DEDTH: LENGTH ON TRAILER: HEIGHT ON TRAILER: BOTTOMSIDES: TOPSIDES: TRANSOM MATERIAL: TRANSOM SHAFT LENGTH: WEIGHT (BOAT ONLY): MIN. HP: MAX. HP: MAX. HP: MAIN MOTOR WEIGHT: NUMBER OF PEOPLE (BASIC): NUMBER OF PEOPLE (LEVEL): PACKAGE TRAILER STANDARD ANCHOR GUSSET	3.75M 3.75M 1.62M 0.81M 5.20M 1.60M 1.60MM 1.60MM 1.60MM S/S 80KG 15HP 15HP 58KG 4 N/A	3.85M 3.85M 1.75M 0.91M 5.20M 1.60M 1.60MM 1.60MM 1.60MM S/S OR L/S 98KG 15HP 25HP 87KG 4 N/A	3.95M 3.95M 1.75M 0.95M 5.20M 1.60M 1.60MM 1.60MM 1.60MM 1.60MM 9.75 OR L/S 109KG 15HP 120KG 5 5 N/A
LENGTH MAXIMUM: LENGTH OF HULL: BEAM: DEDTH: LENGTH ON TRAILER: HEIGHT ON TRAILER: BOTTOMSIDES: TOPSIDES: TRANSOM MATERIAL: TRANSOM MATERIAL: TRANSOM SHAFT LENGTH: WEIGHT (BOAT ONLY): MIN. HP: MAX. HP: MAXIN MOTOR WEIGHT: NUMBER OF PEOPLE (BASIC): NUMBER OF PEOPLE (LEVEL): PACKAGE TRAILER STANDARD ANCHOR GUSSET GLOVE BOX WITH DRINK HOLDERS	3.75M 3.75M 1.62M 0.81M 5.20M 1.60M 1.60MM 1.60MM 1.60MM S/S 80KG 15HP 15HP 58KG 4 N/A	3.85M 3.85M 1.75M 0.91M 5.20M 1.60M 1.60MM 1.60MM 1.60MM S/S OR L/S 98KG 15HP 25HP 87KG 4 N/A	3.95M 3.95M 1.75M 0.95M 5.20M 1.60M 1.60MM 1.60MM 1.60MM 1.60MM 9.75 OR L/S 109KG 15HP 120KG 5 5 N/A
LENGTH MAXIMUM: LENGTH OF HULL: BEAM: DEDTH: LENGTH ON TRAILER: HEIGHT ON TRAILER: BOTTOMSIDES: TOPSIDES: TRANSOM MATERIAL: TRANSOM SHAFT LENGTH: WEIGHT (BOAT ONLY): MIN. HP: MAX. HP: MAIN MOTOR WEIGHT: NUMBER OF PEOPLE (BASIC): NUMBER OF PEOPLE (EVEL): PACKAGE TRAILER STANDARD ANCHOR GUSSET GLOVE BOX WITH DRINK HOLDERS HANDLES: BOW (I)	3.75M 3.75M 1.62M 0.81M 5.20M 1.60M 1.60MM 1.60MM 1.60MM S/S 80KG 15HP 15HP 58KG 4 N/A	3.85M 3.85M 1.75M 0.91M 5.20M 1.60M 1.60MM 1.60MM 1.60MM S/S OR L/S 98KG 15HP 25HP 87KG 4 N/A	3.95M 3.95M 1.75M 0.95M 5.20M 1.60M 1.60MM 1.60MM 1.60MM 1.60MM 9.75 OR L/S 109KG 15HP 120KG 5 5 N/A
LENGTH MAXIMUM: LENGTH OF HULL: BEAM: DEDTH: LENGTH ON TRAILER: HEIGHT ON TRAILER: BOTTOMSIDES: TOPSIDES: TRANSOM MATERIAL: TRANSOM SHAFT LENGTH: WEIGHT (BOAT ONLY): MIN. HP: MAX. HP: MAX. HP: MAY. HP: MIN. MOTOR WEIGHT: NUMBER OF PEOPLE (BASIC): NUMBER OF PEOPLE (LEVEL): PACKAGE TRAILER STANDARD ANCHOR GUSSET GLOVE BOX WITH DRINK HOLDERS HANDLES: BOW (I) HANDLES: TRANSOM (2)	3.75M 3.75M 1.62M 0.81M 5.20M 1.60M 1.60MM 1.60MM 1.60MM S/S 80KG 15HP 15HP 58KG 4 N/A	3.85M 3.85M 1.75M 0.91M 5.20M 1.60M 1.60MM 1.60MM 1.60MM S/S OR L/S 98KG 15HP 25HP 87KG 4 N/A	3.95M 3.95M 1.75M 0.95M 5.20M 1.60M 1.60MM 1.60MM 1.60MM 1.60MM 9.75 OR L/S 109KG 15HP 120KG 5 5 N/A
LENGTH MAXIMUM: LENGTH OF HULL: BEAM: DEDTH: LENGTH ON TRAILER: HEIGHT ON TRAILER: BOTTOMSIDES: TOPSIDES: TRANSOM MATERIAL: TRANSOM SHAFT LENGTH: WEIGHT (BOAT ONLY): MIN. HP: MAX. HP: MAIN MOTOR WEIGHT: NUMBER OF PEOPLE (BASIC): NUMBER OF PEOPLE (EVEL): PACKAGE TRAILER STANDARD ANCHOR GUSSET GLOVE BOX WITH DRINK HOLDERS HANDLES: BOW (I)	3.75M 3.75M 1.62M 0.81M 5.20M 1.60M 1.60MM 1.60MM 1.60MM S/S 80KG 15HP 15HP 58KG 4 N/A	3.85M 3.85M 1.75M 0.91M 5.20M 1.60M 1.60MM 1.60MM 1.60MM S/S OR L/S 98KG 15HP 25HP 87KG 4 N/A	3.95M 3.95M 1.75M 0.95M 5.20M 1.60M 1.60MM 1.60MM 1.60MM 1.60MM 9.75 OR L/S 109KG 15HP 120KG 5 5 N/A
LENGTH MAXIMUM: LENGTH OF HULL: BEAM: DEPTH: LENGTH ON TRAILER: HEIGHT ON TRAILER: BOTTOMSIDES: TOPSIDES: TRANSOM MATERIAL: TRANSOM SHAFT LENGTH: WEIGHT (BOAT ONLY): MIN. HP: MAX. HP: MAXIND CONTROL (BASIC): NUMBER OF PEOPLE (BASIC): NUMBER OF PEOPLE (LEVEL): PACKAGE TRAILER STANDARD ANCHOR GUSSET GLOVE BOX WITH DRINK HOLDERS HANDLES: BOW (I) HANDLES: TRANSOM (2) ROWLOSK BLOCKS (SET)	3.75M 3.75M 1.62M 0.81M 5.20M 1.60M 1.60MM 1.60MM 1.60MM S/S 80KG 15HP 15HP 58KG 4 N/A	3.85M 3.85M 1.75M 0.91M 5.20M 1.60M 1.60MM 1.60MM 1.60MM S/S OR L/S 98KG 15HP 25HP 87KG 4 N/A	3.95M 3.95M 1.75M 0.95M 5.20M 1.60M 1.60MM 1.60MM 1.60MM 1.60MM 9.75 OR L/S 109KG 15HP 120KG 5 5 N/A
LENGTH MAXIMUM: LENGTH OF HULL: BEAM: DEDTH: LENGTH ON TRAILER: HEIGHT ON TRAILER: BOTTOMSIDES: TOPSIDES: TRANSOM MATERIAL: TRANSOM SHAFT LENGTH: WEIGHT (BOAT ONLY): MIN. HP: MAX. HP: MAX. HP: MAIN MOTOR WEIGHT: NUMBER OF PEOPLE (BASIC): NUMBER OF PEOPLE (EVEL): PACKAGE TRAILER STANDARD ANCHOR GUSSET GLOVE BOX WITH DRINK HOLDERS HANDLES: BOW (I) HANDLES: TRANSOM (2) ROWLOCK SIGHT; SEAT: BENCH SEAT FLOTATION	3.75M 3.75M 1.62M 0.81M 5.20M 1.60M 1.60MM 1.60MM 1.60MM S/S 80KG 15HP 15HP 58KG 4 N/A	3.85M 3.85M 1.75M 0.91M 5.20M 1.60M 1.60MM 1.60MM 1.60MM S/S OR L/S 98KG 15HP 25HP 87KG 4 N/A	3.95M 3.95M 1.75M 0.95M 5.20M 1.60M 1.60MM 1.60MM 1.60MM 1.60MM 9.75 OR L/S 109KG 15HP 120KG 5 5 N/A
LENGTH MAXIMUM: LENGTH OF HULL: BEAM: DEDTH: LENGTH ON TRAILER: HEIGHT ON TRAILER: BOTTOMSIDES: TOPSIDES: TRANSOM MATERIAL: TRANSOM SHAFT LENGTH: WEIGHT (BOAT ONLY): MIN. HP: MAX. HP: MAX. HP: MAX DESCRIPTION OF PEOPLE (BASIC): NUMBER OF PEOPLE (LEVEL): PACKAGE TRAILER STANDARD ANCHOR GUSSET GLOVE BOX WITH DRINK HOLDERS HANDLES: BOW (I) HANDLES: TRANSOM (2) ROWLOCK BLOCKS (SET) SEAT: BENCH SEAT FLOATION SEAT: FRONT & REAR BENCH SEAT SOLID CORNERS	3.75M 3.75M 1.62M 0.81M 5.20M 1.60M 1.60MM 1.60MM 1.60MM S/S 80KG 15HP 15HP 58KG 4 N/A	3.85M 3.85M 1.75M 0.91M 5.20M 1.60M 1.60MM 1.60MM 1.60MM S/S OR L/S 98KG 15HP 25HP 87KG 4 N/A	3.95M 3.95M 1.75M 0.95M 5.20M 1.60M 1.60MM 1.60MM 1.60MM 1.60MM 9.75 OR L/S 109KG 15HP 120KG 5 5 N/A
LENGTH MAXIMUM: LENGTH OF HULL: BEAM: DEPTH: LENGTH ON TRAILER: HEIGHT ON TRAILER: BOTTOMSIDES: TOPSIDES: TOPSIDES: TRANSOM MATERIAL: TRANSOM SHAFT LENGTH: WEIGHT (BOAT ONLY): MIN. HP: MAX. HP: MAXIMPE: MAXIMPE: MAIN MOTOR WEIGHT: NUMBER OF PEOPLE (BASIC): NUMBER OF PEOPLE (LEVEL): PACKAGE TRAILER STANDARD ANCHOR GUSSET GLOVE BOX WITH DRINK HOLDERS HANDLES: BOW (I) HANDLES: TRANSOM (2) ROWLOCK BLOCKS (SET) SEAT: BENCH SEAT FLOTATION SEAT: FRONT G: REAR BENCH SEAT SOLID CORNERS OPTIONS	3.75M 3.75M 1.62M 0.81M 5.20M 1.60M 1.60MM 1.60MM 1.60MM S/S 80KG 15HP 15HP 58KG 4 N/A	3.85M 3.85M 1.75M 0.91M 5.20M 1.60M 1.60MM 1.60MM 1.60MM S/S OR L/S 98KG 15HP 25HP 87KG 4 N/A	3.95M 3.95M 1.75M 0.95M 5.20M 1.60M 1.60MM 1.60MM 1.60MM 1.60MM 9.75 OR L/S 109KG 15HP 120KG 5 5 N/A
LENGTH MAXIMUM: LENGTH OF HULL: BEAM: DEDTH: LENGTH ON TRAILER: HEIGHT ON TRAILER: BOTTOMSIDES: TOPSIDES: TRANSOM MATERIAL: TRANSOM MATERIAL: TRANSOM MATERIAL: WEIGHT (BOAT ONLY): MIN. HP: MAX. HP: MAXIMPE OF PEOPLE (BASIC): NUMBER OF PEOPLE (BASIC): NUMBER OF PEOPLE (LEVEL): PACKAGE TRAILER STANDARD ANCHOR GUSSET GLOVE BOX WITH DRINK HOLDERS HANDLES: BOW (1) HANDLES: TRANSOM (2) ROWLOCK BLOCKS (SET) SEAT: FEONT OF REAR BENCH SEAT SOLID CORNERS OPTIONS BIMINI D ENVELOPE HULL STRIPE	3.75M 3.75M 1.62M 0.81M 5.20M 1.60M 1.60MM 1.60MM 1.60MM S/S 80KG 15HP 15HP 58KG 4 N/A	3.85M 3.85M 1.75M 0.91M 5.20M 1.60M 1.60MM 1.60MM 1.60MM S/S OR L/S 98KG 15HP 25HP 87KG 4 N/A	3.95M 3.95M 1.75M 0.95M 5.20M 1.60M 1.60MM 1.60MM 1.60MM 1.60MM 9.75 OR L/S 109KG 15HP 120KG 5 5 N/A
LENGTH MAXIMUM: LENGTH OF HULL: BEAM: DEDTH: LENGTH ON TRAILER: HEIGHT ON TRAILER: BOTTOMSIDES: TOPSIDES: TRANSOM MATERIAL: TRANSOM SHAFT LENOTH: WEIGHT (BOAT ONLY): MIN. HP: MAX. HP: MAX. HP: MAX H	3.75M 3.75M 1.62M 0.81M 5.20M 1.60M 1.60MM 1.60MM 1.60MM S/S 80KG 15HP 15HP 58KG 4 N/A	3.85M 3.85M 1.75M 0.91M 5.20M 1.60M 1.60MM 1.60MM 1.60MM S/S OR L/S 98KG 15HP 25HP 87KG 4 N/A	3.95M 3.95M 1.75M 0.95M 5.20M 1.60M 1.60MM 1.60MM 1.60MM 1.60MM 9.75 OR L/S 109KG 15HP 120KG 5 5 N/A
LENGTH MAXIMUM: LENGTH OF HULL: BEAM: DEDTH: LENGTH ON TRAILER: HEIGHT ON TRAILER: BOTTOMSIDES: TOPSIDES: TRANSOM MATERIAL: TRANSOM SHAFT LENOTH: WEIGHT (BOAT ONLY): MIN. HP: MAX. HP: MAX. HP: MAX MP: MAIN MOTOR WEIGHT: NUMBER OF PEOPLE (BASIC): NUMBER OF PEOPLE (LEVEL): PACKAGE TRAILER STANDARD ANCHOR GUSSET GLOVE BOX WITH DRINK HOLDERS HANDLES: BOW (I) HANDLES: TRANSOM (2) ROWLOCK BLOOKS (SET) SEAT: BENCH SEAT FLOTATION SEAT: FRONT © REAR BENCH SEAT SOLID CORNERS OPTIONS BIMINI © ENVELOPE HULL STRIPE PAINT: TWO TONE PAINTED HULL	3.75M 3.75M 1.62M 0.81M 5.20M 1.60M 1.60MM 1.60MM 1.60MM S/S 80KG 15HP 15HP 58KG 4 N/A	3.85M 3.85M 1.75M 0.91M 5.20M 1.60M 1.60MM 1.60MM 1.60MM S/S OR L/S 98KG 15HP 25HP 87KG 4 N/A	3.95M 3.95M 1.75M 0.95M 5.20M 1.60M 1.60MM 1.60MM 1.60MM 1.60MM 9.75 OR L/S 109KG 15HP 120KG 5 5 N/A
LENGTH MAXIMUM: LENGTH OF HULL: BEAM: DEPTH: LENGTH ON TRAILER: HEIGHT ON TRAILER: BOTTOMSIDES: TOPSIDES: TRANSOM MATERIAL: TRANSOM MATERIAL: TRANSOM MATERIAL: TRANSOM SHAFT LENGTH: WEIGHT (BOAT ONLY): MIN. HP: MAX. HP: MAX. HP: MAXIN MOTOR WEIGHT: NUMBER OF PEOPLE (BASIC): NUMBER OF PEOPLE (LEVEL): PACKAGE TRAILER STANDARD ANCHOR GUSSET GLOVE BOX WITH DRINK HOLDERS HANDLES: BOW (I) HANDLES: TRANSOM (2) ROWLOCK BLOCKS (SET) SEAT: FRONT OF REAR BENCH SEAT SOLID CORNERS OPTIONS BIMINI & ENVELOPE HULL STRIPE PAINT: TWO TONE PAINTED HULL RAILS: FULL LENGTH SIDERAILS	3.75M 3.75M 1.62M 0.81M 5.20M 1.60M 1.60MM 1.60MM 1.60MM S/S 80KG 15HP 15HP 58KG 4 N/A	3.85M 3.85M 1.75M 0.91M 5.20M 1.60M 1.60MM 1.60MM 1.60MM S/S OR L/S 98KG 15HP 25HP 87KG 4 N/A	3.95M 3.95M 1.75M 0.95M 5.20M 1.60M 1.60MM 1.60MM 1.60MM 1.60MM 9.75 OR L/S 109KG 15HP 120KG 5 5 N/A
LENGTH MAXIMUM: LENGTH OF HULL: BEAM: DEPTH: LENGTH ON TRAILER: HEIGHT ON TRAILER: BOTTOMSIDES: TOPSIDES: TRANSOM MATERIAL: TRANSOM SHAFT LENGTH: WEIGHT (BOAT ONLY): MIN. HP: MAX. HP: MAX. HP: MAX MP: MAIN MOTOR WEIGHT: NUMBER OF PEOPLE (BASIC): NUMBER OF PEOPLE (LEVEL): PACKAGE TRAILER STANDARD ANCHOR GUSSET GLOVE BOX WITH DRINK HOLDERS HANDLES: BOW (I) HANDLES: TRANSOM (2) ROWLOCK BLOCKS (SET) SEAT: BENCH SEAT FLOTATION SEAT: FRONT & REAR BENCH SEAT SOLID CORNERS OPTIONS BIMINI & ENVELOPE HULL STRIPE PAINT: TWO TONE PAINT: TWO TONE PAINT: FULL LENGTH SIDERAILS RAILS: AFT SHORT SIDE	3.75M 3.75M 1.62M 0.81M 5.20M 1.60M 1.60MM 1.60MM 1.60MM S/S 80KG 15HP 15HP 58KG 4 N/A	3.85M 3.85M 1.75M 0.91M 5.20M 1.60M 1.60MM 1.60MM 1.60MM S/S OR L/S 98KG 15HP 25HP 87KG 4 N/A	3.95M 3.95M 1.75M 0.95M 5.20M 1.60M 1.60MM 1.60MM 1.60MM 1.60MM 9.75 OR L/S 109KG 15HP 120KG 5 5 N/A
LENGTH MAXIMUM: LENGTH OF HULL: BEAM: DEDTH: LENGTH ON TRAILER: HEIGHT ON TRAILER: HEIGHT ON TRAILER: BOTTOMSIDES: TOPSIDES: TRANSOM MATERIAL: TRANSOM MATERIAL: TRANSOM SHAFT LENGTH: WEIGHT (BOAT ONLY): MIN. HP: MAX. HP: MAIN MOTOR WEIGHT: NUMBER OF PEOPLE (BASIC): NUMBER OF PEOPLE (LEVEL): PACKAGE TRAILER STANDARD ANCHOR GUSSET GLOVE BOX WITH DRINK HOLDERS HANDLES: BOW (I) HANDLES: TRANSOM (2) ROWLOCK BLOCKS (SET) SEAT: FRONT OF REAR BENCH SEAT SOLID CORNERS OPTIONS BIMINI 9 ENVELOPE HULL STRIPE PAINT: TWO TONE PAINTEP HULL RAILS: FULL LENGTH SIDERAILS RAILS: SOW BOWEAULS	3.75M 3.75M 1.62M 0.81M 5.20M 1.60M 1.60MM 1.60MM 1.60MM S/S 80KG 15HP 15HP 58KG 4 N/A	3.85M 3.85M 1.75M 0.91M 5.20M 1.60M 1.60MM 1.60MM 1.60MM S/S OR L/S 98KG 15HP 25HP 87KG 4 N/A	3.95M 3.95M 1.75M 0.95M 5.20M 1.60M 1.60MM 1.60MM 1.60MM 1.60MM 9.75 OR L/S 109KG 15HP 120KG 5 5 N/A
LENGTH MAXIMUM: LENGTH OF HULL: BEAM: DEPTH: LENGTH ON TRAILER: HEIGHT ON TRAILER: BOTTOMSIDES: TOPSIDES: TRANSOM MATERIAL: TRANSOM SHAFT LENGTH: WEIGHT (BOAT ONLY): MIN. HP: MAX. HP: MAX. HP: MAX MP: MAIN MOTOR WEIGHT: NUMBER OF PEOPLE (BASIC): NUMBER OF PEOPLE (LEVEL): PACKAGE TRAILER STANDARD ANCHOR GUSSET GLOVE BOX WITH DRINK HOLDERS HANDLES: BOW (I) HANDLES: TRANSOM (2) ROWLOCK BLOCKS (SET) SEAT: BENCH SEAT FLOTATION SEAT: FRONT & REAR BENCH SEAT SOLID CORNERS OPTIONS BIMINI & ENVELOPE HULL STRIPE PAINT: TWO TONE PAINT: TWO TONE PAINT: FULL LENGTH SIDERAILS RAILS: AFT SHORT SIDE	3.75M 3.75M 1.62M 0.81M 5.20M 1.60M 1.60MM 1.60MM 1.60MM S/S 80KG 15HP 15HP 58KG 4 N/A	3.85M 3.85M 1.75M 0.91M 5.20M 1.60M 1.60MM 1.60MM 1.60MM S/S OR L/S 98KG 15HP 25HP 87KG 4 N/A	3.95M 3.95M 1.75M 0.95M 5.20M 1.60M 1.60MM 1.60MM 1.60MM 1.60MM 9.75 OR L/S 109KG 15HP 120KG 5 5 N/A
LENGTH MAXIMUM: LENGTH OF HULL: BEAM: DEPTH: LENGTH ON TRAILER: HEIGHT ON TRAILER: BOTTOMSIDES: TOPSIDES: TRANSOM MATERIAL: TRANSOM SHAFT LENGTH: WEIGHT (BOAT ONLY): MIN. HP: MAX. HP: MAXIMPE (BASIC): NUMBER OF PEOPLE (BASIC): NUMBER OF PEOPLE (BASIC): NUMBER OF PEOPLE (LEVEL): PACKAGE TRAILER STANDARD ANCHOR GUSSET GLOVE BOX WITH DRINK HOLDERS HANDLES: BOW (I) HANDLES: TRANSOM (2) ROWLOCK BLOCKS (SET) SEAT: FRONT REAR BENCH SEAT SOLID CORNERS OPTIONS BIMINI S ENVELOPE HULL STRIPE PAINT: TWO TONE PAINTED HULL RAILS: FULL LENGTH SIDERAILS RAILS: AFT SHORT SIDE RAILS: CULL LENGTH SIDERAILS RAILS: AFT SHORT SIDE RAILS: LOW BOWRAILS ROUN HOLDERS (2)	3.75M 3.75M 1.62M 0.81M 5.20M 1.60M 1.60MM 1.60MM 1.60MM S/S 80KG 15HP 15HP 58KG 4 N/A	3.85M 3.85M 1.75M 0.91M 5.20M 1.60M 1.60MM 1.60MM 1.60MM S/S OR L/S 98KG 15HP 25HP 87KG 4 N/A	3.95M 3.95M 1.75M 0.95M 5.20M 1.60M 1.60MM 1.60MM 1.60MM 1.60MM 9.75 OR L/S 109KG 15HP 120KG 5 5 N/A
LENGTH MAXIMUM: LENGTH OF HULL: BEAM: DEPTH: LENGTH ON TRAILER: HEIGHT ON TRAILER: HOTOMSIDES: TOPSIDES: TRANSOM MATERIAL: TRANSOM SHAFT LENGTH: WEIGHT (BOAT ONLY): MIN. HP: MAX. HP: MAX. HP: MAX MP: MAIN MOTOR WEIGHT: NUMBER OF PEOPLE (RASIC): NUMBER OF PEOPLE (REVEL): PACKAGE TRAILER STANDARD ANCHOR GUSSET GLOVE BOX WITH DRINK HOLDERS HANDLES: BOW (I) HANDLES: TRANSOM (2) ROWLOCK BLOCKS (SET) SEAT: BENCH SEAT FLOTATION SEAT: FRONT OF REAR BENCH SEAT SOLID CORNERS OPTIONS BIMINI O ENVELOPE HULL STRIPE PAINT: TWO TONE PAINTED HULL RAILS: FULL LENGTH SIDERAILS RAILS: RFS HORT SIDE RAILS: AFT SHORT SIDE RAILS: AFT SHORT SIDE RAILS: ROW BOWBAILS ROD HOLDERS (2) TRANSOUGER BRACKET	3.75M 3.75M 1.62M 0.81M 5.20M 1.60M 1.60MM 1.60MM 1.60MM S/S 80KG 15HP 15HP 58KG 4 N/A	3.85M 3.85M 1.75M 0.91M 5.20M 1.60M 1.60MM 1.60MM 1.60MM S/S OR L/S 98KG 15HP 25HP 87KG 4 N/A	3.95M 3.95M 1.75M 0.95M 5.20M 1.60M 1.60MM 1.60MM 1.60MM 1.60MM 9.75 OR L/S 109KG 15HP 120KG 5 5 N/A



449 Seahorse

The 449 Seahorse embodies all the benefits of an open boat: manoeuvrability, fuel efficiency and durability. Added size makes this boat suited to enclosed waters and open bays.

469 Senhorse

Take the family out for a great day on the water with the 469 Seahorse. This model can be optioned up with a fish finder so the perfect catch has nowhere to hide.







F //529 SEAHORSE

489 Seahorse

A step up in size the 489 Seahorse is a tough skinned open boat that offers a balance between internal work space and increased horsepower.

529 Seahorse

The 529 Seahorse is the biggest in the Seahorse range, with the largest beam of any Stacer open boat. This boat can hold its own in choppy water and is ideal for the skipper who needs the extra elbow room.

		Æ	<i>&. &.</i>		et et		
MEASUREMENTS	450 MAGE	45 FAHORS	AA? AHORS	AGE AHORS.	486 PHORS.	629 AHORSE	
	`						
LENGTH MAXIMUM: LENGTH OF HULL:	4.27M 4.27M	4.27M 4.27M	4.49M 4.49M	4.69M 4.69M	4.90M 4.90M	5.35M 5.35M	
BEAM:	1.87M	1.90M	2.05M	2.20M	2.20M	2.32M	
DEPTH:	1.07M	0.98M	1.10M	1.10M	1.10M	1.29M	
LENGTH ON TRAILER:	5.40M	5.50M	5.65M	6.16M	6.16M	6.85M	
HEIGHT ON TRAILER:	1.60M	1.60M	1.80M	1.80M	1.80M	1.80M	
BOTTOMSIDES:	3.00MM	2.00MM	3.00MM	3.00MM	3.00MM	3.00MM	
TOPSIDES:	1.60MM	1.60MM	1.60MM	1.60MM	1.60MM	2.00MM	
TRANSOM MATERIAL: TRANSOM SHAFT LENGTH:	3.0MM L/S	2.00MM S/SORL/S	3.00MM L/S	3.00MM L/S	3.00MM L/S	3.00MM L/S	
WEIGHT (BOAT ONLY):	200KG	164KG	220KG	240KG	260KG	285KG	
MIN. HP:	25HP	30HP	30HP	40HP	40HP	50HP	
MAX.HP:	40HP	40HP	50HP	50HP	60HP	60HP	
MAIN MOTOR WEIGHT:	120KG	120KG	120KG	120KG	121KG	121KG	
NUMBER OF PEOPLE (BASIC):							
NUMBER OF PEOPLE (LEVEL):	N/A	4	4	5	5	5	
PACKAGE TRAILER	TQLITE13	TQLITE	TQ46	TQ48	TQ48	TQ51VB	
STANDARD 3 YEAR WARRANTY							
ALLOY CLEAT ON FRONT DECK							
ANCHOR GUSSET							
ANCHORWELL							
EVO HULL							
FLOOR: CARPETED FUEL TANK RACK							
FLOOR: CARPETED FULL BETWEEN SEATS							
FLOOR: CARPETED LOW FLOOR							
FLOOR: CASTING PLATFORM							
FRONT DECK GLOVE BOX WITH DRINK HOLDERS	*	- 1	1	-	-	-	
HANDLES: BOW (2)							
HANDLES: TRANSOM (2)							
RAILS: SHORT LOW BOWRAILS							
RAILS: AFT SHORT SIDE							
ROWLOCK BLOCKS (SET)							
SEAT: BENCH SEAT FLOTATION							
SEAT: FRONT BENCH SEAT SEAT: REAR BENCH SEAT							
SIDE POCKETS (2)							
SOLID CORNERS							
TRANSDUCER BRACKET							
TRANSOM STEP & RAIL							
OPTIONS							
ALLOY CLEAT							
ANCHORWELL							
COVERS: BIMINI & ENVELOPE							
BOTTOMSIDE 3.0MM							
CONSOLE: SIDE CONSOLE EXTRUDED SIDE DECKS						+	
FLOOR:CARPETED FULL BETWEEN SEATS							
FLOOR: CASTING PLATFORM							
FLOOR: REAR CASTING PLATFORM							
HULL STRIPE							
PAINT: TWO TONE							
PAINTED HULL RAILS: SHORT LOW BOWRAILS							
RAILS: AFT SHORT SIDE		+	+			+	
RAILS: LOW BOWRAILS							
ROD HOLDERS (2)							
ROWLOCK BLOCKS (SET)							
SEAT: SKIPPER							
SIDE POCKET							
TRANSDUCER BRACKET TRANSOM STEP & RAIL							
UNDERFLOOR SEAT POSITION			+			+	
VINYL WRAP							

>CHOOSE Accessory Kit Includes: + Battery Box + Isolator Switch + Auto Bilge Pump + Switch Panel + Navigation Lights For more accessory options visit www.stacer.com.au YOUR -**BAIT BOARD** SKIPPER SEAT OPTION TELESCOPIC LADDER TRANSOM MOUNTED LIVE BAIT TANK LOWRANCE SOUNDER **BURLEY BUCKET**





CHOOSE YOUR COLOUR

STRIPES & COLOURS

Once you have decided on your choice of boat - now is the chance to colour coordinate stripe decals and canopy colours to suit your individual taste. View the colour examples below to ensure your Stacer boat stands out from the crowd!



Stripe Colours >

DARK GREEN

TEAL

OLYMPIC BLUE

SAPPHIRE BLUE

OCEAN BLUE

BLACK

LIGHT GREY

BURGUNDY

RED

YELLOW

TAUPE

WHITE

Two Tone Boat Colours >



CHOOSE YOUR WRAP



WRAPS Don't just stand out from the crowd - jump out!

Our UV stablised laminate offers extra durability in four eye-catching designs, in a selection of colours.

- + choose from our four designs or supply your own
- + included under 3 year warranty
- + more resistant to chips and scratches than paint
- + high quality adhesive vinyl covered with a UV stabilised laminate for extra durability
- + applied at the factory by our specialised team

WRAP DESIGNS & COLOURS AVAILABLE:

GALAXY Available in Blue, Green, Orange and Red

SPLINTER Available in Blue, Green, Orange, Purple and Red

TRIBAL Available in Blue, Light Blue Green, Grey, Toxic Green and Red
HOOKED Available in Blue, Light Blue, Green, Toxic Green and Red





CHOOSE YOUR COVER









Canopies and Biminis

Option up to have front and side clears or side curtains for further protection. Storm and tonneau covers are also available - all in a range of colours to match your boat!



WHITE ON GREY





CADET GREY

BURGUNDY

PERSIAN GREEN

PACIFIC BLUE

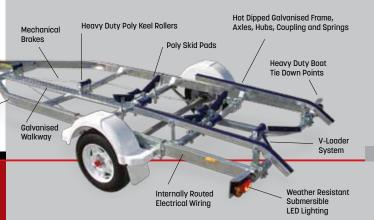
TOAST

V-LOADER SERIES (TQ48VBH)

Weather Resistant Winch With Strap

Swing Away Jockey Wheel

Heavy Duty Gusseted Frame



TRAILER CODE V LITE SERIES	DESCRIPTION	ATM KG	LENGTH MM	TARE WEIGHT KG	WIDTH MM	BRAKES	TYRE SIZE	ALLOY/ STEEL WHEELS	GALVANISED AXLE/SPRING	WHEEL GUARDS	SWING UP JOCKEY	SEALED BEARING UNITS	LED LIGHTS	WALKWAY	SPARE WHEEL & CARRIER
TOLITE	460 LITE WEIGHT 650KG 13" L/SKIDS	650	4900	160	2010	N	13"	STEEL	STD		DOLLY	N/A	STD	N/A	OPT
TOLITE10	370 LITE WEIGHT 600KG 10" S/SKIDS	600	4150	140	1890	N	10"	STEEL	STD	Y	DOLLY	N/A	STD	N/A	OPT
TOLITE13	400 LITE WEIGHT 600KG 13" L/SKIDS	600	4600	160	2010	N	13"	STEEL	STD		DOLLY	N/A	STD	N/A	OPT
V LINE SERIES															
T037	310-370 V-LINE 700KG 10" S/SKIDS	700	4200	160	2000	N	10"	ALLOY	STD		SMALL	STD	STD	OPT	OPT
T042	380-420 V-LINE 700KG 13" L/SKIDS	700	4580	160	2000	N	13"	ALLOY	STD	Υ	SMALL	STD	STD	OPT	OPT
TQ46	430-460 V-LINE 749KG 13" L/SKIDS	749	5120	210	2000	N	13"	ALLOY	STD		SMALL	STD	STD	STD	OPT
TQ46B	430-460 V-LINE 1000KG 13" L/SKIDS BRAKE	1000	5160	210	2000		13"	ALLOY	STD		SMALL	STD	STD	STD	OPT
TQ46BW	430-460 V-LINE 1000KG 13" L/SKIDS WIDE BRAKE	1000	5150	210	2240		13"	ALLOY	STD		SMALL	STD	STD	STD	OPT
TQ46W	430-460 V-LINE 749KG 13" L/SKIDS WIDE	749	5110	210	2240	N	13"	ALLOY	STD		SMALL	STD	STD	STD	OPT
TQ48	460-480 V-LINE 749KG 13" L/SKID	749	5610	260	2000	N	13"	ALLOY	STD		SMALL	STD	STD	STD	OPT
TQ48B	460-480 V-LINE 1000KG 13" L/SKID BRAKED	1000	5650	260	2000		13"	ALLOY	STD		8"	STD	STD	STD	OPT
V LOADER SERIES															
TQ48VB	460-480 VLOADER 1000KG 13" BRAKED	1100	5700	260	2000		13"	ALLOY	STD		8"	STD	STD	STD	OPT
TQ48VBH	460-480 VLOADER 1180KG 13" BRAKED	1180	5700	260	2000		13"	ALLOY	STD		8"	STD	STD	STD	OPT
TQ48VBHW	460-480 VLOADER 1180KG 13" BRAKED WIDE	1180	5650	260	2240		13"	ALLOY	STD		8"	STD	STD	STD	OPT
TQ51VB	480-510 VLOADER 1000KG 13" BRAKED	1000	5900	320	2010		13"	ALLOY	STD		8"	STD	STD	STD	OPT
TQ51VBH	480-510 VLOADER 1180KG 13" BRAKED	1180	5900	320	2010		13"	ALLOY	STD		8"	STD	STD	STD	OPT
TQ51VBH14	480-510 VLOADER 1450KG 14" BRAKED	1450	5900	320	2010		14"	ALLOY	STD		8"	STD	STD	STD	OPT
WIDE FRAME V LOAI	DER SERIES														
TQ51VBH14W	480-510 VLOADER 1450KG 14" BRAKED WIDE	1450	5900	320	2270		14"	ALLOY	STD		8"	STD	STD	STD	OPT
TQ51VBHW	480-510 VLOADER 1180KG 13" BRAKED WIDE	1180	5900	320	2270		13"	ALLOY	STD		8"	STD	STD	STD	OPT
TQ58VBW	510-580 VLOADER 1450KG 14" BRAKED WIDE	1450	5980	320	2270		14"	ALLOY	STD		8"	STD	STD	STD	OPT
TQ61VBW	580-620 VLOADER 1450KG 14" BRAKED WIDE	1450	6650	380	2270		14"	ALLOY	STD		8"	STD	STD	STD	OPT
TQ61VBWT	580-620 VLOADER 2000KG 13" BRAKED WIDE TANDEM	2000	6650	420	2270		13"	ALLOY	STD		8"	STD	STD	STD	OPT
TQ66VBWT	620-660 VLOADER 2000KG 13" BRAKED WIDE TANDEM	2000	7120	420	2270		13"	ALLOY	STD		8"	STD	STD	STD	OPT
TQ70VBWT	660-700 VLOADER 2000KG 13" BRAKED WIDE TANDEM	2000	7120	420	2270		13"	ALLOY	STD		8"	STD	STD	STD	OPT
TQ70VBWT25	660-700 VLOADER 2500KG 14" BRAKED WIDE TANDEM	2500	7330	580	2270		14"	ALLOY	STD		8"	STD	STD	STD	OPT
ALUMINIUM SERIES															
TA1298S13SB	T ALLOY 1298 ATM S 13" SKID BRAKED	1298	5830	280	2240		13"	ALLOY	STD		8"	STD	STD	OPT	OPT
TA1400S13SB	T ALLOY 1400 ATM S 13" SKID BRAKED	1400	5830	280	2240		13"	ALLOY	STD		8"	STD	STD	OPT	OPT
TA1595S14SB	T ALLOY 1595 ATM S 14" SKID BRAKED	1595	6020	320	2310		14"	ALLOY	STD		8"	STD	STD	OPT	OPT
MUTLI-ROLLER SERI	ES .														
TAB612000T13RB	T ALLOY BLADE 610 2000 ATM T 13" ROLLER BRAKED	2000	7000	440	2240		13"	ALLOY	STD		8"	STD	STD	OPT	OPT
TAB652000T13RB	T ALLOY BLADE 650 2000 ATM T 13" ROLLER BRAKED	2000	7000	440	2240		13"	ALLOY	STD		8"	STD	STD	OPT	OPT
TAB692000T13RB	T ALLOY BLADE 690 2000 ATM T 13" ROLLER BRAKED	2000	7380	500	2240		13"	ALLOY	STD		8"	STD	STD	OPT	OPT
TAB692750T14RB	T ALLOY BLADE 690 2750 ATM T 14" ROLLER BRAKED	2750	7380	560	2310		14"	ALLOY	STD		8"	STD	STD	OPT	OPT

LED LIGHTS
Rolled I

Drive On Cradle for Easy Trailering

Moulded Guards with Steps

GALVANISED WALKWAY

Rolled I Beam for Strength

Heavy Duty Poly Keel Rollers

Double Mounted Heavy Duty Polly Flippers

Adjustable Axle
Position for Optimum
Tow-Ball Weight

Heavy Duty Poly Skids

Swing Up Jockey Wheel

ALUMINIUM WIDE FRAME SERIES (TA1400S13SB)

Standard = ✓ Not Applicable = x

These trailers are designed for use on sealed roads only and are not recommended for consistent off-road use. Measurements and weights are subject to variation.

Recommended trailer ATM's are based on standard boat and trailer weights, max motor weight and full fuel. Ensure that your particular requirements and intended use do not exceed these provisions. Placing the boat on a non-specified trailer may void boats warranty.

Heavy Duty Skid Posts

Submersible LED Lights

SPARE WHEEL CARRIER

0/



For more information on the Stacer range options available, recent news and events plus more visit stacer.com.au



The contents of this brochure will not form part of any contractual agreement. Stacer recommends that all persons with safe boating practices. This brochure is d provide you with an introduction to the Stacer produ reserves the right at any time, at its discretion, and without notice, to discontinue or change the feati materials, colours, specifications and the prices of its products, and to either permanently or temporarily withdraw any such products from the market without incurring any liability to any prospective purchaser. Details referred to in this brochure are based on pre-production specifications and could be altered or deleted prior to the boat's sale date. Because of variations which occur in manufactured products, all capacities, measurements, dimensions and weights quoted should be taken as approximates only and are subject to change. Every effort has been made to depict boat colours and trims as realistically as possible in this brochure, however some variation may occur due to printing limitations. Always consult with an authorised Stacer dealer for the latest information with respect to features, specifications, prices, optional equipment and availability before deciding to purchase. Stacer do not offer factory direct sales or prices. For updated specifications including warranty, please refer to the Stacer website: www.stacer.com.au

*Telwater Pty Ltd 15 010 795 507 53 Waterway Drive, Coomera, Queensland 4209 Australia. Version 3 Printed June 2013

DESIGN BY PLUVO // WWW.PLUVO.COM.AU